The School District of Osceola County Monthly Financial Report 05/31/2019



The School District of Osceola County	Γ	Fund Types								
Governmental Balance Sheet	Account									
For the Fiscal Year through 05/31/2019	Number	General	Debt Service	Capital Projects	School Nutrition	Other Federal	Health Insurance	Casualty Loss	Total	
, and the second		1XX	2XX	3XX	41X	42X	711	712		
ASSETS										
Cash and Cash Equivalents	1110	49,287,692.47	841.00	136,954,715.70	11,206,538.41	1.00	8,375,010.45	4,837,034.05	210,661,833.08	
Investments	1160	11,494,887.97	18,737,487.29	99,499,922.37	11,940,109.75	0.00	307,774.76	0.00	141,980,182.14	
Taxes Receivable	1120	0.00	0.00	0.00	0.00	0.00	0.00	0.00	0.00	
Accounts Receivable	1130	0.00	0.00	0.00	0.00	0.00	561,441.96	0.00	561,441.96	
Interest Receivable	1170	0.00	0.00	0.00	0.00	0.00	0.00	0.00	0.00	
Due from Reinsurer	1180	0.00	0.00	0.00	0.00	0.00	0.00	0.00	0.00	
Deposits Receivable	1210	0.00	0.00	0.00	0.00	0.00	0.00	0.00	0.00	
Due from Other Funds	1140	2,641,683.62	0.00	3,456,867.65	0.00	14,226.87	525,000.00	0.00	6,637,778.14	
Due from Other Agencies	1220	206,100.98	0.00	676,066.09	74,832.94	3,992,607.92	0.00	0.00	4,949,607.93	
Inventory	1150	2,319,686.30	0.00	0.00	1,077,716.68	0.00	0.00	0.00	3,397,402.98	
Prepaid Items	1230	0.00	0.00	0.00	0.00	0.00	0.00	1,255,084.17	1,255,084.17	
Capital Assets	1300	0.00	0.00	0.00	0.00	0.00	3,446,441.23	0.00	3,446,441.23	
Total Assets		65,950,051.34	18,738,328.29	240,587,571.81	24,299,197.78	4,006,835.79	13,215,668.40	6,092,118.22	372,889,771.63	
LIABILITIES AND FUND BALANCES										
LIABILITIES										
Salaries and Benefits Payable	2110	37,509.29	0.00	0.00	3,305.11	18,830.33	0.00	0.00	59,644.73	
Payroll Deductions and Withholdings	2170	5,554,841.02	0.00	0.00	225,780.60	514,092.31	0.00	0.00	6,294,713.93	
Accounts Payable	2120	59,205.83	0.00	0.00	0.00	0.00	927,424.43	0.00	986,630.26	
Judgments Payable	2130	0.00	0.00	0.00	0.00	0.00	0.00	0.00	0.00	
Construction Contracts Payable	2140	0.00	0.00	0.00	0.00	0.00	0.00	0.00	0.00	
Construction Contracts Payable-Retained	2150	0.00	0.00	0.00	0.00	0.00	0.00	0.00	0.00	
Matured Interest Payable	2190	0.00	0.00	0.00	0.00	0.00	0.00	0.00	0.00	
Due to Fiscal Agent	2240	0.00	0.00	0.00	0.00	0.00	0.00	0.00	0.00	
Sales Tax Payable	2260	4,918.61	0.00	0.00	352.55	0.00	0.00	0.00	5,271.16	
Estimated Liability Self Insurance	2270	0.00	0.00	0.00	0.00	0.00	3,889,000.00	432,752.96	4,321,752.96	
Accrued Interest Payable	2210	0.00	0.00	0.00	0.00	0.00	0.00	0.00	0.00	
Deposits Payable	2220	0.00	0.00	0.00	0.00	0.00	0.00	0.00	0.00	
Due to Other Agencies	2230	8,205,729.93	0.00	0.00	229,996.88	678,378.29	0.00	0.00	9,114,105.10	
Due to Other Funds	2160	0.00	0.00	1,989,402.77	0.00	2,795,534.86	640,000.00	1,212,839.51	6,637,777.14	
Deferred Revenue	2410	24,268.49	0.00	0.00	114,700.18	0.00	0.00	0.00	138,968.67	
Total Liabilities		13,886,473.17	0.00	1,989,402.77	574,135.32	4,006,835.79	5,456,424.43	1,645,592.47	27,558,863.95	
FUND BALANCES										
Total Fund Balances	2700	52,063,578.17	18,738,328.29	238,598,169.04	23,725,062.46	0.00	7,759,243.97	4,446,525.75	345,330,907.68	
Total Liabilities and Fund Balances		65,950,051.34	18,738,328.29	240,587,571.81	24,299,197.78	4,006,835.79	13,215,668.40	6,092,118.22	372,889,771.63	

		General Fund				
The School District of Osceola County						
Revenue & Expenditures - Budget And Actual	Account	Budgeted	Amounts	Actual	Percentage of	
For the Fiscal Year through 05/31/2019	Number	Original	Current	Amounts	Current Budget	
REVENUE						
Federal Direct	3100	560,000.00	560,000.00	493,541.43	88.13%	
Federal Through State	3200	7,492,094.00	9,389,697.00	6,990,563.70	74.45%	
State Sources	3300	378,045,697.37	363,013,756.82	332,097,928.10	91.48%	
Local Sources	3400	140,996,655.38	141,312,658.90	142,696,147.39	100.98%	
Total Revenues		527,094,446.75	514,276,112.72	482,278,180.62	93.78%	
EXPENDITURES						
Current:						
Instruction	5000	371,028,065.89	358,324,356.18	334,074,783.58	93.23%	
Pupil Personnel Services	6100	26,905,759.77	26,910,759.77	25,212,625.14	93.69%	
Instructional Media Services	6200	5,173,438.93	5,166,117.95	4,719,702.93	91.36%	
Instruction and Curriculum Development Services	6300	14,633,683.12	14,633,683.12	13,811,587.05	94.38%	
Instructional Staff Training Services	6400	6,391,176.85	6,391,176.85	5,615,371.34	87.86%	
Instruction Related Technology	6500	4,877,967.12	4,877,967.12	4,148,328.17	85.04%	
Board	7100	1,466,654.35	1,466,654.35	1,049,982.24	71.59%	
General Administration	7200	1,730,501.16	1,730,501.16	1,692,632.98	97.81%	
School Administration	7300	27,158,215.22	27,158,215.22	22,620,303.81	83.29%	
Facilities Acquisition and Construction	7400	5,696,433.57	5,696,433.57	4,751,155.35	83.41%	
Fiscal Services	7500	2,480,585.09	2,487,025.55	2,291,536.55	92.14%	
Food Services	7600	213,943.97	1,013,943.97	367,185.73	36.21%	
Central Services	7700	8,342,735.84	8,492,552.63	8,182,181.13	96.35%	
Pupil Transportation Services	7800	24,361,182.93	24,411,182.93	21,882,354.46	89.64%	
Operation of Plant	7900	37,520,990.17	37,561,993.54	34,669,556.22	92.30%	
Maintenance of Plant	8100	10,300,577.09	10,343,790.91	9,259,006.37	89.51%	
Administrative Tech Services	8200	6,111,454.39	6,111,454.39	5,292,042.08	86.59%	
Community Services	9100	5,619,223.37	5,614,324.41	3,137,309.68	55.88%	
Debt Service	9200	243,575.63	0.00	0.00		
Total Expenditures		560,256,164.46	548,392,133.62	502,777,644.81	91.68%	
Excess (Deficiency) of Revenues Over (Under) Expenditures		(33,161,717.71)	(34,116,020.90)	(20,499,464.19)		
OTHER FINANCING SOURCES (USES)						
Long-term Debt Proceeds, Sales of Capital Assets, & Loss Recoveries		100,000.00	183,176.82	137,927.44		
Transfers In	3600	11,697,064.63	15,568,191.00	6,973,522.75		
Transfers Out	9700	0.00	(3,000,000.00)	(3,000,000.00)		
Total Other Financing Sources (Uses)		11,797,064.63	12,751,367.82	4,111,450.19		
Net Change in Fund Balances		(21,364,653.08)	(21,364,653.08)	(16,388,014.00)		
Fund Balances, Prior Year	2800	68,451,592.17	68,451,592.17	68,451,592.17		
Adjustment to Fund Balances	2891					
Fund Balances, Current Year	2700	47,086,939.09	47,086,939.09	52,063,578.17		

	Debt Service Fund							
The School District of Osceola County								
Revenue & Expenditures - Budget And Actual	Account	Budgeted Amounts		Actual	Percentage of			
For the Fiscal Year through 05/31/2019	Number	Original	Current	Amounts	Current Budget			
REVENUE								
Federal Direct	3100	2,193,966.00	2,193,966.00	2,198,664.00	100.21%			
Federal Through State	3200	0.00	0.00	0.00				
State Sources	3300	761,297.87	761,297.87	0.00	0.00%			
Local Sources	3400	1,056,764.99	1,056,764.99	1,476,158.72	139.69%			
Total Revenues		4,012,028.86	4,012,028.86	3,674,822.72	91.60%			
EXPENDITURES								
Current:								
Instruction	5000	0.00	0.00	0.00				
Pupil Personnel Services	6100	0.00	0.00	0.00				
Instructional Media Services	6200	0.00	0.00	0.00				
Instruction and Curriculum Development Services	6300	0.00	0.00	0.00				
Instructional Staff Training Services	6400	0.00	0.00	0.00				
Instruction Related Technology	6500	0.00	0.00	0.00				
Board	7100	0.00	0.00	0.00				
General Administration	7200	0.00	0.00	0.00				
School Administration	7300	0.00	0.00	0.00				
Facilities Acquisition and Construction	7400	0.00	0.00	0.00				
Fiscal Services	7500	0.00	0.00	0.00				
Food Services	7600	0.00	0.00	0.00				
Central Services	7700	0.00	0.00	0.00				
Pupil Transportation Services	7800	0.00	0.00	0.00				
Operation of Plant	7900	0.00	0.00	0.00				
Maintenance of Plant	8100	0.00	0.00	0.00				
Administrative Tech Services	8200	0.00	0.00	0.00				
Community Services	9100	0.00	0.00	0.00				
Debt Service	9200	31,387,334.18	31,387,334.18	19,919,808.81	63.46%			
Total Expenditures		31,387,334.18	31,387,334.18	19,919,808.81	63.46%			
Excess (Deficiency) of Revenues Over (Under) Expenditures		(27,375,305.32)	(27,375,305.32)	(16,244,986.09)				
OTHER FINANCING SOURCES (USES)								
Long-term Debt Proceeds, Sales of Capital Assets, & Loss Recoveries	3700	0.00	0.00	0.00				
Payment to Escrow Agent	9276	0.00	0.00	0.00				
Transfers In	3600	29,720,300.85	29,720,300.85	19,027,664.88				
Transfers Out	9700	0.00	0.00	0.00				
Total Other Financing Sources (Uses)		29,720,300.85	29,720,300.85	19,027,664.88				
Net Change in Fund Balances		2,344,995.53	2,344,995.53	2,782,678.79				
Fund Balances, Prior Year	2800	15,955,649.50	15,955,649.50	15,955,649.50				
Adjustment to Fund Balances	2891	_						
Fund Balances, Current Year	2700	18,300,645.03	18,300,645.03	18,738,328.29				

		Capital Projects Fund					
The School District of Osceola County							
Revenue & Expenditures - Budget And Actual	Account	Budgeted	Amounts	Actual	Percentage of		
For the Fiscal Year through 05/31/2019	Number	Original	Current	Amounts	Current Budget		
REVENUE							
Federal Direct	3100	0.00	0.00	0.00			
Federal Through State	3200	0.00	0.00	0.00			
State Sources	3300	4,013,146.00	8,127,848.00	6,123,116.95	75.34%		
Local Sources	3400	133,201,370.00	156,277,716.00	148,191,458.67	94.83%		
Total Revenues		137,214,516.00	164,405,564.00	154,314,575.62	93.86%		
EXPENDITURES							
Current:							
Instruction	5000	0.00	0.00	0.00			
Pupil Personnel Services	6100	0.00	0.00	0.00			
Instructional Media Services	6200	0.00	0.00	0.00			
Instruction and Curriculum Development Services	6300	0.00	0.00	0.00			
Instructional Staff Training Services	6400	0.00	0.00	0.00			
Instruction Related Technology	6500	0.00	0.00	0.00			
Board	7100	0.00	0.00	0.00			
General Administration	7200	0.00	0.00	0.00			
School Administration	7300	0.00	0.00	0.00			
Facilities Acquisition and Construction	7400	232,079,627.52	234,945,758.20	90,823,009.43	38.66%		
Fiscal Services	7500	0.00	0.00	0.00			
Food Services	7600	0.00	0.00	0.00			
Central Services	7700	0.00	0.00	0.00			
Pupil Transportation Services	7800	0.00	0.00	0.00			
Operation of Plant	7900	0.00	0.00	0.00			
Maintenance of Plant	8100	0.00	0.00	0.00			
Administrative Tech Services	8200	0.00	0.00	0.00			
Community Services	9100	0.00	0.00	0.00			
Debt Service	9200	0.00	0.00	0.00			
Total Expenditures		232,079,627.52	234,945,758.20	90,823,009.43	38.66%		
Excess (Deficiency) of Revenues Over (Under) Expenditures		(94,865,111.52)	(70,540,194.20)	63,491,566.19			
OTHER FINANCING SOURCES (USES)							
Long-term Debt Proceeds, Sales of Capital Assets, & Loss Recoveries	3700	0.00	0.00	206,600.00			
Transfers In	3600	0.00	0.00	0.00			
Transfers Out	9700	(41,173,789.85)	(45,288,491.85)				
Total Other Financing Sources (Uses)		(41,173,789.85)					
Net Change in Fund Balances			(115,828,686.05)	37,696,978.56			
Fund Balances, Prior Year	2800	200,901,190.48	200,901,190.48	200,901,190.48			
Adjustment to Fund Balances	2891						
Fund Balances, Current Year	2700	64,862,289.11	85,072,504.43	238,598,169.04			

		School Nutrition Services				
The School District of Osceola County						
Revenue & Expenditures - Budget And Actual	Account	Budgeted	Amounts	Actual	Percentage of	
For the Fiscal Year through 05/31/2019	Number	Original	Current	Amounts	Current Budget	
REVENUE						
Federal Direct	3100	0.00	0.00	0.00		
Federal Through State	3200	36,787,022.00	36,642,126.48	30,316,818.57	82.74%	
State Sources	3300	485,741.00	487,877.00	487,877.00	100.00%	
Local Sources	3400	1,714,500.00	1,857,259.52	2,035,598.45	109.60%	
Total Revenues		38,987,263.00	38,987,263.00	32,840,294.02	84.23%	
EXPENDITURES						
Current:						
Instruction	5000	0.00	0.00	0.00		
Pupil Personnel Services	6100	0.00	0.00	0.00		
Instructional Media Services	6200	0.00	0.00	0.00		
Instruction and Curriculum Development Services	6300	0.00	0.00	0.00		
Instructional Staff Training Services	6400	0.00	0.00	0.00		
Instruction Related Technology	6500	0.00	0.00	0.00		
Board	7100	0.00	0.00	0.00		
General Administration	7200	0.00	0.00	0.00		
School Administration	7300	0.00	0.00	0.00		
Facilities Acquisition and Construction	7400	0.00	0.00	0.00		
Fiscal Services	7500	0.00	0.00	0.00		
Food Services	7600	39,530,598.31	45,080,598.31	28,738,291.30	63.75%	
Central Services	7700	0.00	0.00	0.00		
Pupil Transportation Services	7800	0.00	0.00	0.00		
Operation of Plant	7900	0.00	0.00	0.00		
Maintenance of Plant	8100	0.00	0.00	0.00		
Administrative Tech Services	8200	0.00	0.00	0.00		
Community Services	9100	0.00	0.00	0.00		
Debt Service	9200	0.00	0.00	0.00		
Total Expenditures		39,530,598.31	45,080,598.31	28,738,291.30	63.75%	
Excess (Deficiency) of Revenues Over (Under) Expenditures		(543,335.31)	(6,093,335.31)	4,102,002.72		
OTHER FINANCING SOURCES (USES)						
Long-term Debt Proceeds, Sales of Capital Assets, & Loss Recoveries	3700	0.00	0.00	0.00		
Transfers In	3600	0.00	0.00	0.00		
Transfers Out	9700	0.00	0.00	0.00		
Total Other Financing Sources (Uses)		0.00	0.00	0.00		
Net Change in Fund Balances		(543,335.31)	(6,093,335.31)	4,102,002.72		
Fund Balances, Prior Year	2800	19,623,059.74	19,623,059.74	19,623,059.74		
Adjustment to Fund Balances	2891					
Fund Balances, Current Year	2700	19,079,724.43	13,529,724.43	23,725,062.46		

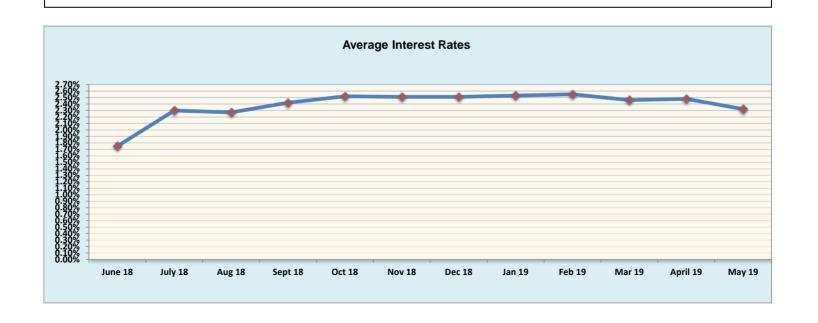
		Other Federal						
The School District of Osceola County								
Revenue & Expenditures - Budget And Actual	Account	Budgeted	Amounts	Actual	Percentage of			
For the Fiscal Year through 05/31/2019	Number	Original	Current	Amounts	Current Budget			
REVENUE								
Federal Direct	3100	4,391,805.71	5,036,865.71	1,633,660.99	32.43%			
Federal Through State	3200	52,153,601.59	58,525,810.15	37,919,401.85	64.79%			
State Sources	3300	0.00	0.00	0.00				
Local Sources	3400	0.00	0.00	0.00				
Total Revenues		56,545,407.30	63,562,675.86	39,553,062.84	62.23%			
EXPENDITURES								
Current:								
Instruction	5000	33,928,515.53	36,926,156.54	21,873,882.30	59.24%			
Pupil Personnel Services	6100	4,353,504.40	4,823,424.26	2,726,216.06	56.52%			
Instructional Media Services	6200	237,616.80	266,405.62	210,665.40	79.08%			
Instruction and Curriculum Development Services	6300	7,741,330.80	7,866,563.53	6,306,583.02	80.17%			
Instructional Staff Training Services	6400	6,509,052.53	8,958,699.63	4,849,298.61	54.13%			
Instruction Related Technology	6500	136,553.44	143,765.56	135,204.11	94.04%			
Board	7100	0.00	0.00	0.00				
General Administration	7200	890,408.45	1,388,397.57	1,259,468.68	90.71%			
School Administration	7300	6,504.35	70,086.19	13,770.55	19.65%			
Facilities Acquisition and Construction	7400	0.00	0.00	0.00				
Fiscal Services	7500	0.00	0.00	0.00				
Food Services	7600	0.00	12,121.26	12,092.51	99.76%			
Central Services	7700	485,484.11	987,064.68	552,267.08	55.95%			
Pupil Transportation Services	7800	548,050.97	650,431.92	242,370.10	37.26%			
Operation of Plant	7900	637.25	3,785.96	2,261.99	59.75%			
Maintenance of Plant	8100	34,528.92	34,969.92	34,874.85	99.73%			
Administrative Tech Services	8200	29,644.12	29,644.12	28,330.90	95.57%			
Community Services	9100	1,400,000.00	1,401,159.10	1,305,776.68	93.19%			
Debt Service	9200	0.00	0.00	0.00				
Total Expenditures		56,301,831.67	63,562,675.86	39,553,062.84	62.23%			
Excess (Deficiency) of Revenues Over (Under) Expenditures		243,575.63	0.00	0.00				
OTHER FINANCING SOURCES (USES)								
Long-term Debt Proceeds, Sales of Capital Assets, & Loss Recoveries	3700	0.00	0.00	0.00				
Transfers In	3600	0.00	0.00	0.00				
Transfers Out	9700	(243,575.63)	0.00	0.00				
Total Other Financing Sources (Uses)		(243,575.63)	0.00	0.00				
Net Change in Fund Balances		0.00	0.00	0.00				
Fund Balances, Prior Year	2800	0.00	0.00	0.00				
Adjustment to Fund Balances	2891							
Fund Balances, Current Year	2700	0.00	0.00	0.00				

	[Health Insurance				
The School District of Osceola County						
Revenue & Expenditures - Budget And Actual	Account	Budgeted	Amounts	Actual	Percentage of	
For the Fiscal Year through 05/31/2019	Number	Original	Current	Amounts	Current Budget	
REVENUE						
Federal Direct	3100	0.00	0.00	0.00		
Federal Through State	3200	0.00	0.00	0.00		
State Sources	3300	0.00	0.00	0.00		
Local Sources	3400	57,208,600.00	57,208,600.00	52,798,038.03	92.29%	
Total Revenues		57,208,600.00	57,208,600.00	52,798,038.03	92.29%	
EXPENDITURES						
Current:						
Instruction	5000	0.00	0.00	0.00		
Pupil Personnel Services	6100	0.00	0.00	0.00		
Instructional Media Services	6200	0.00	0.00	0.00		
Instruction and Curriculum Development Services	6300	0.00	0.00	0.00		
Instructional Staff Training Services	6400	0.00	0.00	0.00		
Instruction Related Technology	6500	0.00	0.00	0.00		
Board	7100	0.00	0.00	0.00		
General Administration	7200	0.00	0.00	0.00		
School Administration	7300	0.00	0.00	0.00		
Facilities Acquisition and Construction	7400	0.00	0.00	0.00		
Fiscal Services	7500	0.00	0.00	0.00		
Food Services	7600	0.00	0.00	0.00		
Central Services	7700	0.00	0.00	0.00		
Pupil Transportation Services	7800	0.00	0.00	0.00		
Operation of Plant	7900	0.00	0.00	0.00		
Maintenance of Plant	8100	0.00	0.00	0.00		
Administrative Tech Services	8200	0.00	0.00	0.00		
Community Services	9100	0.00	0.00	0.00		
Debt Service	9200	0.00	0.00	0.00		
Proprietary Expenses	9900	63,765,000.00	63,765,000.00	58,559,815.71	91.84%	
Total Expenditures		63,765,000.00	63,765,000.00	58,559,815.71	91.84%	
Excess (Deficiency) of Revenues Over (Under) Expenditures		(6,556,400.00)	(6,556,400.00)	(5,761,777.68)		
OTHER FINANCING SOURCES (USES)						
Long-term Debt Proceeds, Sales of Capital Assets, & Loss Recoveries		0.00	0.00	0.00		
Transfers In	3600	0.00	3,000,000.00	3,000,000.00		
Transfers Out	9700	0.00	0.00	0.00		
Total Other Financing Sources (Uses)		0.00	3,000,000.00	3,000,000.00		
Change in Net Assets		(6,556,400.00)	(3,556,400.00)	(2,761,777.68)		
Net Assets, Prior Year	2800	10,521,021.65	10,521,021.65	10,521,021.65		
Adjustment to Net Assets	2891					
Net Assets, Current Year	2700	3,964,621.65	6,964,621.65	7,759,243.97		

		Casualty Loss				
The School District of Osceola County						
Revenue & Expenditures - Budget And Actual	Account	Budgeted	Amounts	Actual	Percentage of	
For the Fiscal Year through 05/31/2019	Number	Original	Current	Amounts	Current Budget	
REVENUE						
Federal Direct	3100	0.00	0.00	0.00		
Federal Through State	3200	0.00	0.00	0.00		
State Sources	3300	0.00	0.00	0.00		
Local Sources	3400	4,375,215.00	4,904,798.44	4,869,609.83	99.28%	
Total Revenues		4,375,215.00	4,904,798.44	4,869,609.83	99.28%	
EXPENDITURES						
Current:						
Instruction	5000	0.00	0.00	0.00		
Pupil Personnel Services	6100	0.00	0.00	0.00		
Instructional Media Services	6200	0.00	0.00	0.00		
Instruction and Curriculum Development Services	6300	0.00	0.00	0.00		
Instructional Staff Training Services	6400	0.00	0.00	0.00		
Instruction Related Technology	6500	0.00	0.00	0.00		
Board	7100	0.00	0.00	0.00		
General Administration	7200	0.00	0.00	0.00		
School Administration	7300	0.00	0.00	0.00		
Facilities Acquisition and Construction	7400	0.00	0.00	0.00		
Fiscal Services	7500	0.00	0.00	0.00		
Food Services	7600	0.00	0.00	0.00		
Central Services	7700	0.00	0.00	0.00		
Pupil Transportation Services	7800	0.00	0.00	0.00		
Operation of Plant	7900	0.00	0.00	0.00		
Maintenance of Plant	8100	0.00	0.00	0.00		
Administrative Tech Services	8200	0.00	0.00	0.00		
Community Services	9100	0.00	0.00	0.00		
Debt Service	9200	0.00	0.00	0.00		
Proprietary Expenses	9900	4,370,215.00	5,699,798.44	5,285,567.49	92.73%	
Total Expenditures		4,370,215.00	5,699,798.44	5,285,567.49	92.73%	
Excess (Deficiency) of Revenues Over (Under) Expenditures		5,000.00	(795,000.00)	(415,957.66)		
OTHER FINANCING SOURCES (USES)						
Long-term Debt Proceeds, Sales of Capital Assets, & Loss Recoveries		0.00	0.00	0.00		
Transfers In	3600	0.00	0.00	0.00		
Transfers Out	9700	0.00	0.00	0.00		
Total Other Financing Sources (Uses)		0.00	0.00	0.00		
Change in Net Assets		5,000.00	(795,000.00)	(415,957.66)		
Net Assets, Prior Year	2800	4,862,483.41	4,862,483.41	4,862,483.41		
Adjustment to Net Assets	2891					
Net Assets, Current Year	2700	4,867,483.41	4,067,483.41	4,446,525.75		

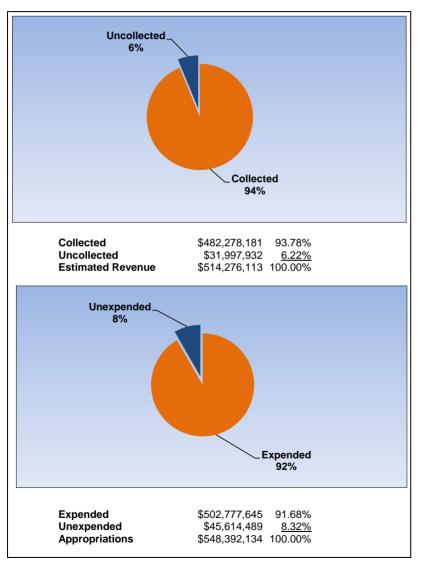
Investment Summary May 2019

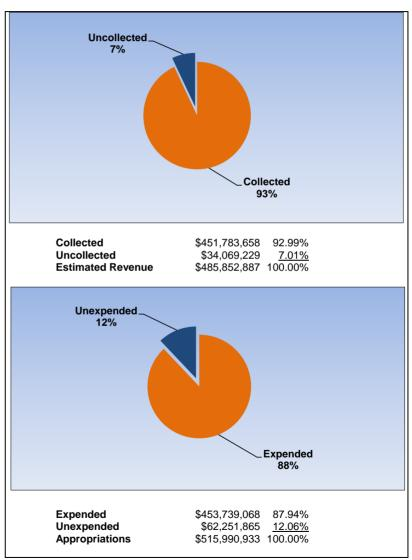
	Amou	Interest Rate	
Cash Equivalents:			
State Board of Administration (SBA) Florida Prime	\$ 96,428,682		2.58%
Florida Education Investment Trust Fund	\$ 66,943,788		2.50%
Money Market	\$ 2,794,139		2.05%
Total Cash Equivalents		\$ 166,166,609	
Investments:			
Sinking Fund (QSCB)	\$ 18,649,010		1.91%
Investment - CO STB	\$ 19,519,145		2.33%
Investment - Surplus	\$ 103,723,550		2.05%
SBE Debt Service (CO&DS) Fund	\$ 88,477		1.01%
SBE Lease Payment Account	\$ 0		0.00%
Total Investments		\$ 141,980,182	
Total/Average - Cash Equivalents and Investments		\$ 308,146,791	2.32%



General Fund

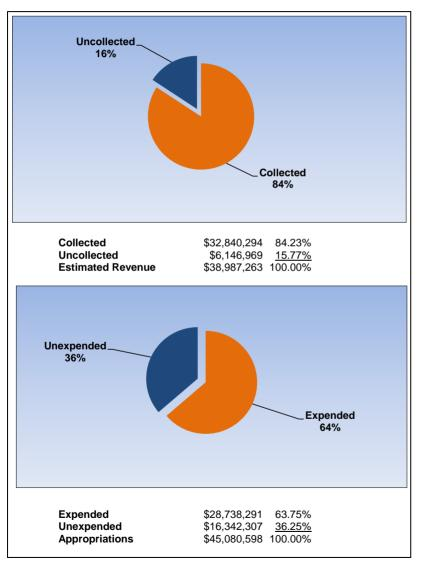
May 2019 May 2018

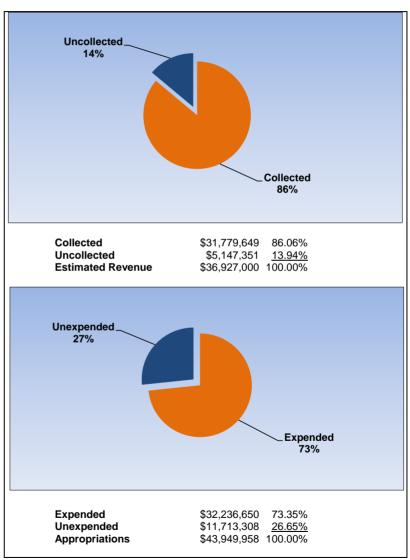




School Nutrition Services

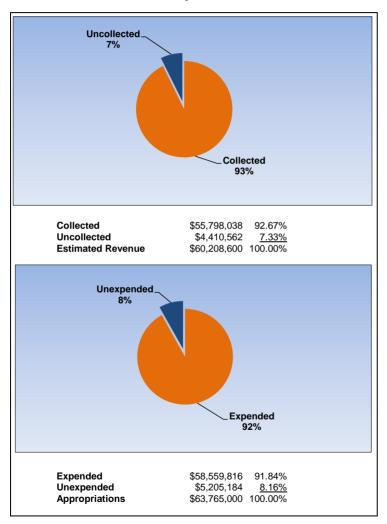
May 2019 May 2018

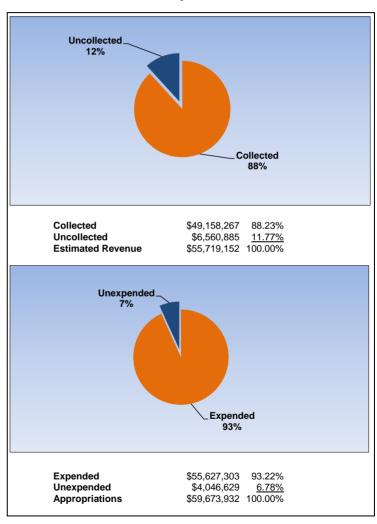




Health Insurance Fund

May 2019 May 2018





Property Casualty Loss Fund

May 2019 May 2018

